Mi · Light[®]

4-Zone RGB+CCT Remote Controller (FUT092) User Instruction

Features

This product adopt world-wide used 2.4GHz frequency, GFSK control method, with the features of low power consumption, long distance transmitting, strong anti-interference and fast comunication rate; can control specified Mi-Light smart light with color, color temperature, saturation and brightness changing.

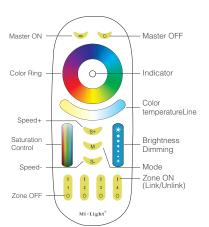
Parameters

Model No.: FUT092 Transmission Frequency: 2.4GHz
Voltage: 3V(2*AAA battery) Modulation Method: GFSK

Power Consumption: 6dBm Control Distance: 30m Standby Power Consumption: 20uA Size: 138mm*56mm*20mm

Instruction

- 1. Long press "Master OFF" or "Zone OFF" to night light mode.
- 2. Touch "Color temperature line" to white light mode and adjust color temperature.
- 3. Touch "Color Ring" to change the colors.
- Press "Speed+" to accelerate the dynamic mode speed continously until to fastest speed.
- 5. Press "Speed-" to lower the dynamic mode speed continously until to lowest speed.



Caution

- Remote controller only control specified
 Mi-Light products; not all Mi-Light series
 can work on this remote controller.
- In the using of the remote, if the indicated lamp blinking quickly, pls change the battery in time.
 Pls don't use poor quality battery to
 - Pls don't use poor quality battery to avoid the leaking of battery liquid to damage the remote controller.
- Pls don't use the remote controller on the wide-range metal or strong electromagnetic wave area, otherwise, it will badly affect the controlling distance

Made in China









The light can be working after linking with the remote controller.

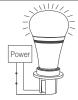
Linking Instructions







When the light on, short press any zone of " 3 times within 3 seconds

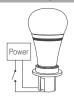


The light blink 3 times slowly means the linking is done successfully.



If the light not blink slowly, the linking failed, Pls switch off the light again, and follow the above steps again.

Unlinking Instructions



 Switch off the light, after 10 seconds switch on again



Unlinking must be the same zone with the Linking



The light blinking 10 times quickly, means the unlinking successfully.



If the light not blink quickly, the unlink failed, pls switch off the light again, and follow the above steps to unlink again.